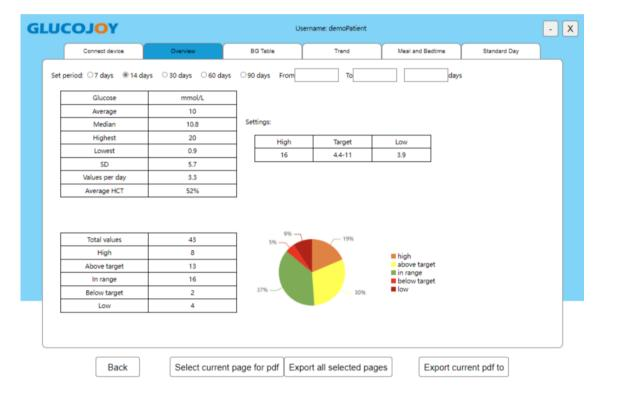
Glucojoy PC Software



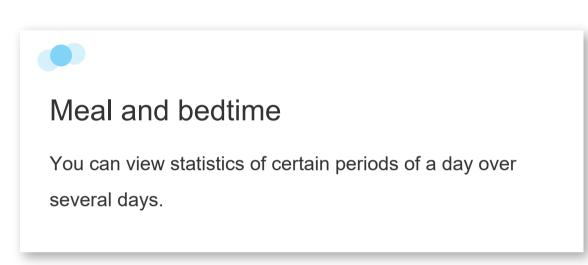




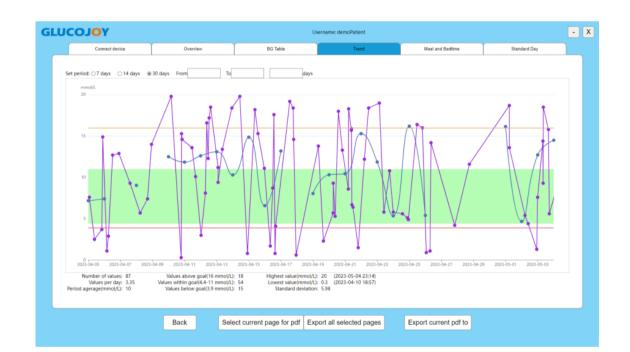
Overview

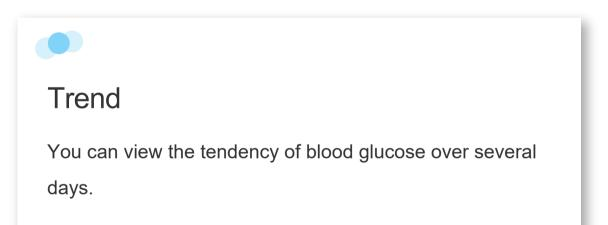
You can view the overall statistics in the selected time period.

- 7,14,30,90-day averaging
- Low / high glocose marker









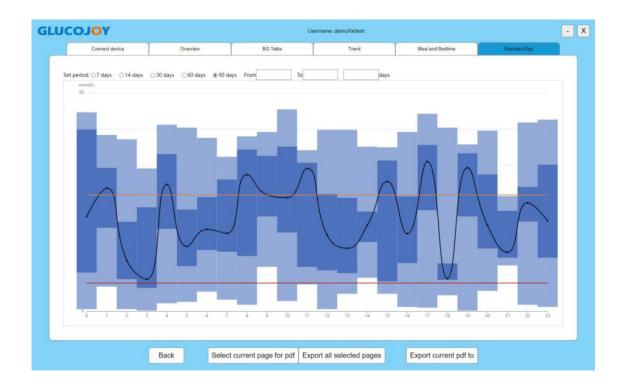
BG Table

You can check the blood glucose test records of individual days. Values out of the target range is color-marked.

low 🛑 normal 🌒 high 🔶

- Blood glucose numerical record
- Test value color-coding
- Daily and weekly review







Standard day

Blood glucose values of the selected periods and mapped on a 24-hour scale, you can check the dispersion and discrepancies in an amplitude view.

